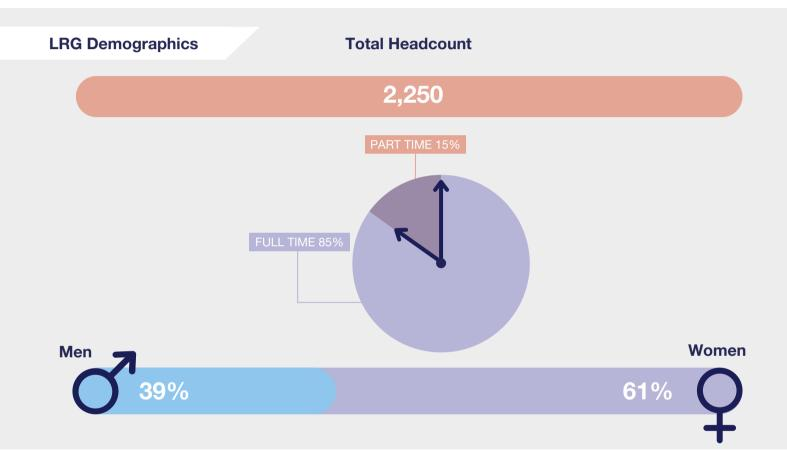
LEADERS ROMANS

GROUP

Gender Pay Gap Report

LRG Employees Limited is committed to improving pay quality in all areas of our business. This report highlights our gender pay gap as at publication on 1 April 2024. The pay data is for all UK employees from the pay period including 5th April 2023 as specified by the UK regulations.



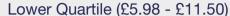
LRG Mean & Median Gender Pay Gap

Hourly Pay	Mean : 25.14%	Median : 15.14%
Bonus	Mean : 56.57%	Median : 62.46%

Gender Pay Gap Report

GROUP

Proportion of Men & Women According to Quartile Pay Bands

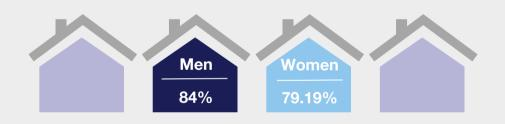




31.03%		68.97%	
Lower Middle Quartile (£11.51 - £13.71)			
31.17%		68.83%	
Upper Middle Quartile (£13.73- £18.59)			
37.54%		62.46%	
Upper Quartile (£18.62-£218.54)			
56.94%		43.06%	



Proportion of Men & Women Receiving a Bonus Payment



The bonus data is the actual bonus payments for employees made in the 12 months prior to the 5th April 2023 and in line with the UK regulations. The bonus calculations are based on performance bonuses, divisional bonuses and commission payments made in the 12 months to 5 April 2023 and are not FTE adjusted.

Since the first gender pay gap report was created as a group, we have seen a positive movement around our mean gender pay gap which in our 2019 publication was 43.59%, this reduced to 30.58% last year and has reduced further to 25.14% this year. This shows a continued positive movement for the group to now have reduced its gender pay gap by 18.45% and shows the business continues to take steps in the right direction.

